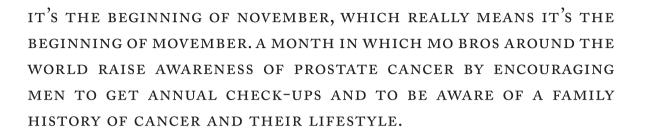


## DIY

## ALLO MOVELLOUS MOVEMBER



WE HAVE DESIGNED A CUTE WASHI TAPE MUSTACHE FREE PRINTABLE FOR YOU TO USE IN A VARIETY OF WAYS, FROM PARTY PROPS, DECORATIONS IN YOUR HOME & OFFICE SPACE. ATTACH THEM TO PAPER STRAWS, MAKE FRIDGE MAGNETS THE IDEAS ARE ENDLESS.

## DIRECTIONS:

- 1. Put aside a couple of fun Japanese washi tapes in the colours and patterns of your choice. Use your own or purchase a few from our new Elephantshoe online shoppe.
- 2. Print out pages 2-3 of this pdf document.
- 3. Stick your washi tape over the different shaped mustaches. (It's o.k if you go over the lines as you will be cutting these shapes out a little later.)
  - 4. Cut all your shapes using scissors and set them aside.
- 5. Attach your patterned, colourful mustaches to glass jars, notebooks, cards, use them as cool party props and decor.

## {SHOPPING LIST}

SCISSORS

JAPANESE WASHI TAPE A3 WHITE CARD


VISIT our shoppe & purchase some of the goodies you may need to create this DIY www.elephantshoe.com

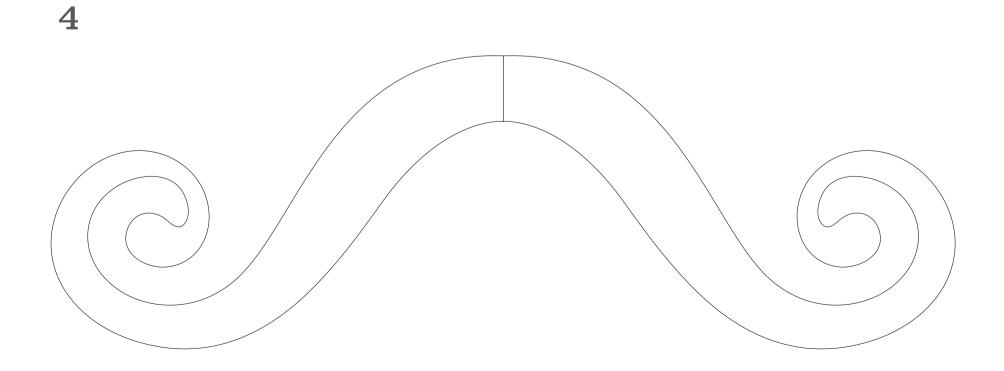
{ FREE PRINTABLES } PLEASE NOTE:


All the freebies made available by ELEPHANTSHOE are created for personal use only. Commercial use of these designs are strictly prohibited. You are therefor able to use these designs in any way as long as it is not meant to generate profit. You may not use the designs for business purposes or for your branding. Alterations to or redistribution of the files are prohibited. Please reference ELEPHANTSHOE or direct to our blog should you want to share the freebies on your website or blog.

http://blog.elephantshoe.com

(C) 2013 ELEPHANTSHOE ALL RIGHTS RESERVED







4

